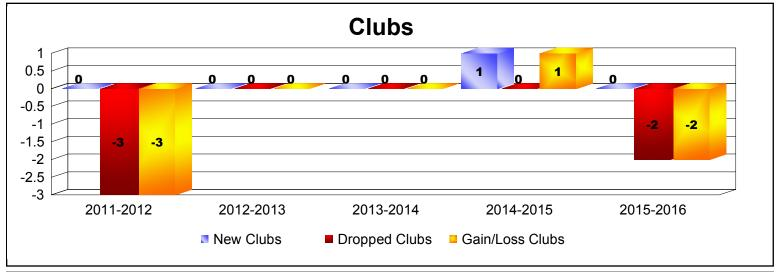
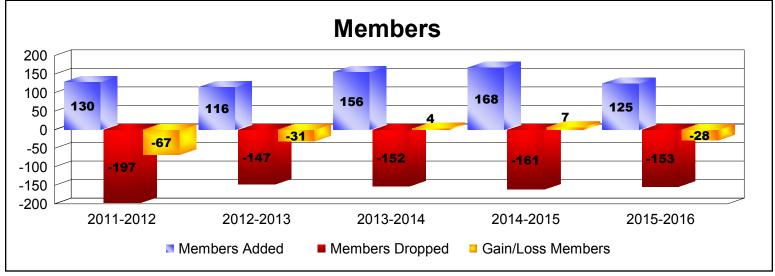
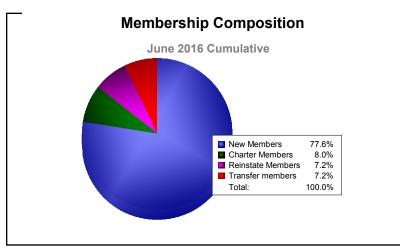
District A 4 ONTARIO

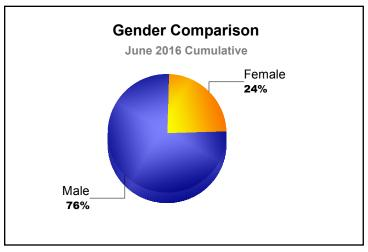
As of June 2016 Cumulative

Year	New Clubs	Dropped Clubs	Gain/ Loss Clubs	New Members	Charter Members	Reinstate Members	Transfer Members	Total Member Added	Total Members Dropped	Gain/ Loss Members
2011-2012	0	-3	-3	114	0	8	8	130	-197	-67
2012-2013	0	0	0	101	0	4	11	116	-147	-31
2013-2014	0	0	0	131	1	12	12	156	-152	4
2014-2015	1	0	1	132	22	6	8	168	-161	7
2015-2016	0	-2	-2	97	10	9	9	125	-153	-28
Average	0	-1	-1	115	7	8	10	139	-162	-23





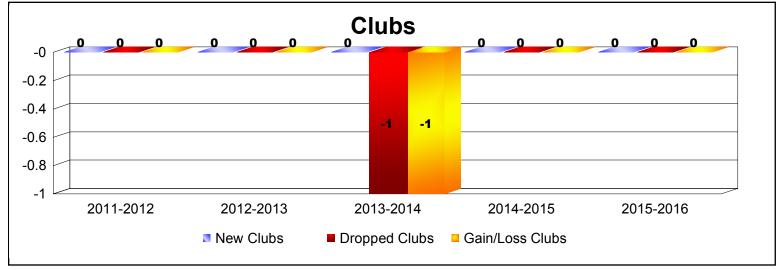


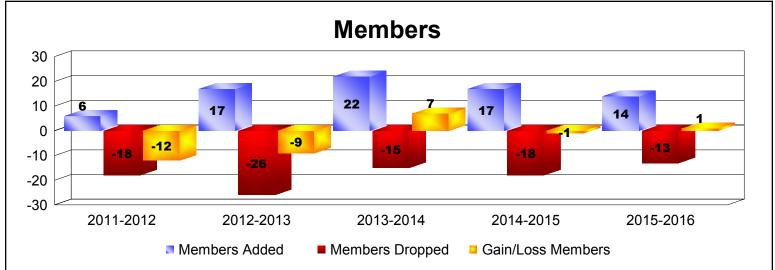


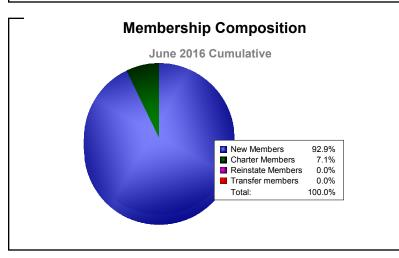
MBR0065 Page 1 of 2 9/15/2016 10:41:53AM

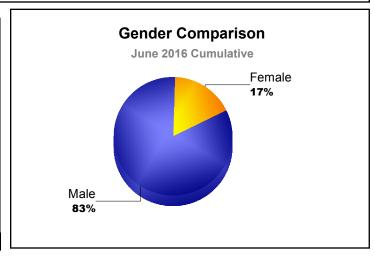
District A 4 QUEBEC As of June 2016 Cumulative

Year	New Clubs	Dropped Clubs	Gain/ Loss Clubs	New Members	Charter Members	Reinstate Members	Transfer Members	Total Member Added	Total Members Dropped	Gain/ Loss Members
2011-2012	0	0	0	6	0	0	0	6	-18	-12
2012-2013	0	0	0	13	0	0	4	17	-26	-9
2013-2014	0	-1	-1	22	0	0	0	22	-15	7
2014-2015	0	0	0	16	0	1	0	17	-18	-1
2015-2016	0	0	0	13	1	0	0	14	-13	1
Average	0	0	0	14	0	0	1	15	-18	-3









MBR0065 Page 2 of 2 9/15/2016 10:41:53AM